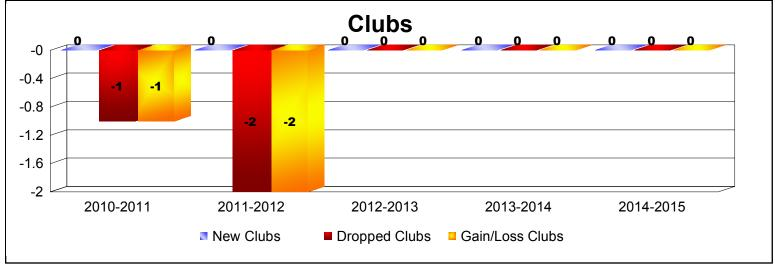
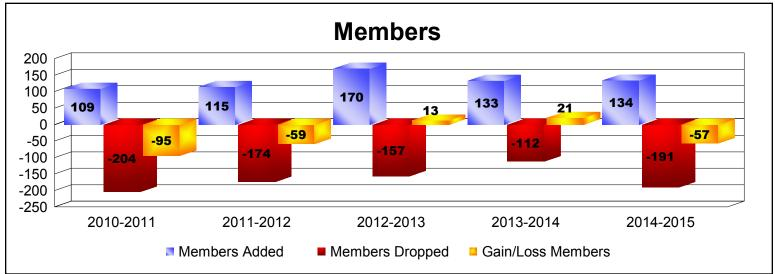
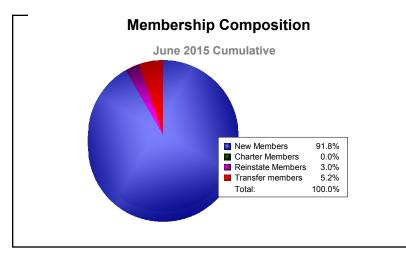
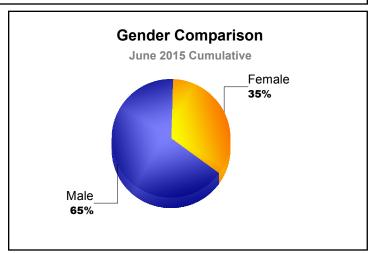
District 44 N As of June 2015 Cumulative

Year	New Clubs	Dropped Clubs	Gain/ Loss Clubs	New Members	Charter Members	Reinstate Members	Transfer Members	Total Member Added	Total Members Dropped	Gain/ Loss Members
2010-2011	0	-1	-1	99	0	7	3	109	-204	-95
2011-2012	0	-2	-2	103	0	10	2	115	-174	-59
2012-2013	0	0	0	161	0	6	3	170	-157	13
2013-2014	0	0	0	124	1	5	3	133	-112	21
2014-2015	0	0	0	123	0	4	7	134	-191	-57
Average	0	-1	-1	122	0	6	4	132	-168	-35









MBR0065 Page 1 of 1 7/23/2015 9:08:04AM